

Excellent

#### PAAVAI ENGINEERING COLLEGE (Autonomous) NH - 44, PACHAL, NAMAKKAL - 637 018

#### STUDENTS FEEDBACK ANALYSIS ON CURRICULUM & SYLLABUS -RESPONSE SHEET

#### DEPARTMENT:INFORMATION TECHNOLOGY | ACADEMIC YEAR: 2022-2023

1. The extent of structure and appropriateness of curriculum Very Good

Excellent

37%	3	16%	23%	3%	1%
40% 35% 30% 25% 20% 15%	37%	36%	23%	3%	1%
5%			3	1%	

Good

Fair

Good

Fair

Poor

Poor

2. Curriculum caters to the industry needs and offer industry-oriented courses.

Very Good

Excellent	Very	Good	Goo	od	Fair	Poor
39%	3	3%	21%		5%	2%
100%				1		
00%						
80%						
70%						
60%						
50%	39%					
40%	1000	33%				
30%			21%			
20%						
10%	14-1			5%	2%	
0%					National Control	
	Excellent	Very Good	Good	Fair	Poor	

#### 3. Experiential, participatory and problem solving method of learning adopted in curriculum.

Excellent	V	ery Good	G	ood	Fair	Poor
37%		36%	23%		3%	1%
40%	37%	36%				
3000						
30%						
25%			23%			
20%						
15%	138					
10%		Wat !		20/		
5%			100	3%	1%	
0%					<b>CONTRACT</b>	
	Excellent	Very Good	Good	Eair	Poor	



(Autonomous) NII ~ 44, PACHAL, NAMAKKAL ~ 637 018

4. The institute provides information in advance about the aims, objectives, learning outcomes, and methods of assessment of the program.

Excellent	Ve	ry Good	Good		Fair	Poor
36%		33%	24%		6%	1%
40%	36%			,		
35%		33%				
30%.						
25%	10000		24%			
20%						
15%						
10%				6%		
5%				(9, 7)	1%	
0%	455 20	2420	William .		philippene	

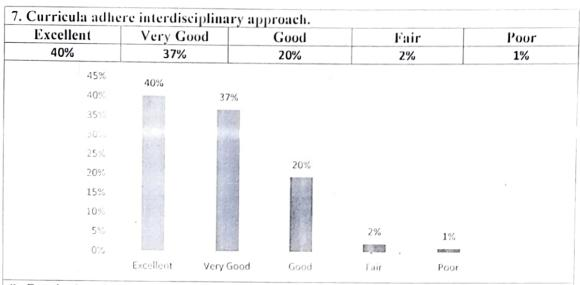
## 5. Curriculum is effective in developing experimental, analytical, and problem-solving skills

Excellent	V	ery Good	Go	od	Fair	Poor
36%		31%	25%		6%	2%
40%	36%					
35%	25.00	31%		, ,		
30%			25%			
95%	200		1000000			
20%						
15%			600			
10%				6%		
5%				100	2%	
6%	Chille		100000	7500	Section 2	
	fice ent	Very Good	Good	Fair	Poor	

## 6. Diverse teaching learning methods like group discussion, case study etc. are adopted to achieve intended learning outcomes.

Excellent	Very G	ood	Good	F	air	Poor
36%	39%		20%	2	2%	3%
45%						
40%	36%	39%				
35%	15 m					
30%						
25%			2004			
20%			20%			
15%						
10%						
5%				2%	3%	
ov.	器 省組					
	51101	There Cook	Comme	1111	pene	



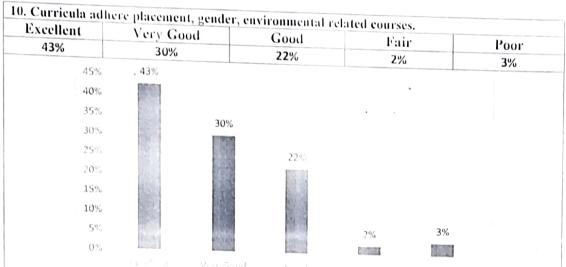


Curriculum is Excellent	Very G		Good	Fair		Poor
39%	32%		24%	3%		1%
45%						
40%	39%					
35%		32%				
30%						
25%			24%			
20%			13.3			
15%						
10%						
5%				3%	1%	
0%		60/11/2	May 12	18.00m	Distriction	
	Excellent	Very Good	Good	Fair '	Poor	

Excellent	Very G	ood	Good	Fair		Poor
29%	39%		24%	6%		2%
45%		7				
40%		39%				
35%						
30%	29%					
25%	K SA		100000			
20%	3.00					
15%		23,4				
10%			20	6%		
5%					2%	
0%	20122		821,53			



NH – 44, PACHAL, NAMAKKAL – 637 018



Excellent	Very G	ood	Good	Fair	Poor	
37%	31%		26%	3%	2%	
40%	37%				270	
35%		31%				
30%	2 4		26%			
25%			2070			
20%						
15%						
10%		- V				
5%		4 6		3%	2%	
0%				TO SECURE USE		

12. Curriculum is effective in developing online, one credit and value-added courses. Excellent Very Good Good Fair Poor 31% 34% 29% 2% 3% 40% 34% 35% 31% 29% 30% 25% 20% 15% 10% 3% 5% 2% 18725 0% Excellent Very Good Good Fair Poor



#### (Autonomous)

#### NH – 44, PACHAL, NAMAKKAL – 637 018

Excellent	Very Goo	d	Good	Fai	ir	Poor	
40%	29%		28%	1%		2%	
45%	40%						
-10%							
35%							
30%		29%	28%				
25%							
20%						*	
15%							
10%							
5%	100.68			1%	2%		
0%					1		

HOD / IT

HEAD OF THE DEPARTMENT
DEPARTMENT OF INFORMATION TECHNOLOGY
PAAVALENGINEERING COLLEGE (AUTONOM 18)
NH-44 PACHAL, NAMAKY

PRINCIPAL

PRINCIPAL
PAAVAI ENGINEERING COLLEGE
JIH-7. PACHAL Post, NAMAKKAL Dist



#### NH - 44, PACHAL, NAMAKKAL - 637 018

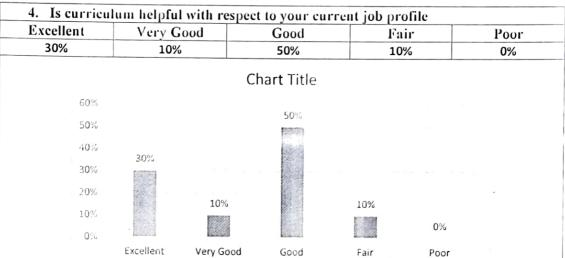
#### ALUMINI FEEDBACK ANALYSIS ON CURRICULUM & SYLLABUS -RESPONSE SHEET DEPARTMENT: INFORMATION TECHNOLOGY ACADEMIC YEAR: 2022-2023 1. Curriculum is structured, comprehensive, relevant and arranged properly. Excellent Very Good Good Fair Poor 40% 40% 0% 20% 0% 50% 40% 40% 40% 30% 20% 20% 0% 0% Very Good Excellent Good Poor 2. Curriculum is effective in enhancing teamwork Excellent Very Good Good Fair Poor 30% 50% 20% 0% 0% 60% 50% 50% 40% 30% 30% 20% 20% 10% 0% 0% 0% Excellent Very Good Fair Good Poor

3. Rate of relevance of syllabus to the recent industrial developments.

Excellent	Very C	Good	Good	Fa	ir	Poor	
20%	30%	<b>%</b>	50%	0%	6	0%	
60%							
50%			50%				
40%		201					
30%	20%	30%					
20%	20%						
10%				0%	0%		
0%	1			070	078		
	Excellent	Very Good	Good	Fair	Poor		



#### NH – 44, PACHAL, NAMAKKAL – 637 018



5. Curriculum is helpful to apply the knowledge, skills and abilities with advanced tools used in the industry.

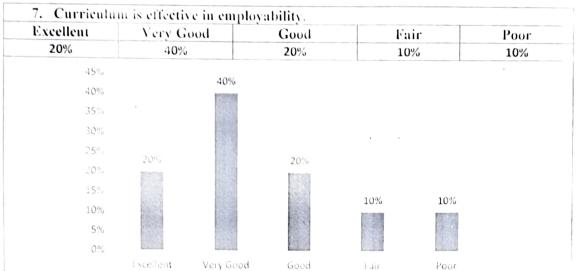
Excellent	Very Good	1	Good	Fa	ir	Poor	
20%	40%		30%		%	0%	
45%		40%			8		
40%		4078					
35%			30%				
30%			30%				
25%	20%	1992					
20%	2070						
15%				10%			
10%				10%			
5%					09/		
0%		Simo		21.70	0%		
	Excellent V	ery Good	Good	Fair .	Poor		

6. Rate the relevance of skillset and knowledge acquired during final year project implementation.

Excellent	Very Goo	od	Good	F	air	Poor	
30%	40%	0% 20		10%		0%	
45%		40%					
40%		1070					
35%	30%						
30%	E E						
25%	1 11	deal	20%				
20%		- 12 -	F6.30				
15%				10%			
10%	5-10	52-5		1076			
5%		- 1		2 3 4	00/		
0% -	•				0%		
	Excellent	Very Good	Good	Fạir .	Poor		



#### NH - 44, PACHAL, NAMAKKAL - 637 018



Excellent	Very Go	ood	Good		Fair	Poor
40%	30%		30%		0%	0%
50%						
40%	40%					
30%		30%	30%			
20%					•	
10%				09/	00/	
0%				0%	0%	

Excellent	Very G	ood	Good		Fair	Poor
20%	20%		50%		10%	0%
60:4						
50%			50%			
3070						
40%						
30%						
	. 20%	20%				
20%	2523			1.00/		
10%				10%		
					0%	
0.42		272424		200		

HOD / IT

HEAD OF THE DEPARTMENT

DEPARTMENT OF INFORMATION TECHNOLOG

WALENGINEERING COLLEGE (AUTONO)

PRINCIPAL
PRINCIPAL
PAAVAI ENGINEERING COLLEGE
PH-7. PACHAL Post, NAMAKKAI



#### (Autonomous)

#### NH - 44, PACHAL, NAMAKKAL - 637 018

## FACULTY FEEDBACK ANALYSIS ON CURRICULUM & SYLLABUS – RESPONSE SHEET

#### DEPARTMENT: INFORMATION TECHNOLOGY | ACADEMIC YEAR: 2022-2023

1. Board of studies is taking care to ensure the current relevance of the program being offered.

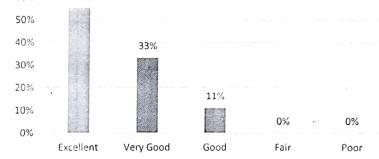
Excellent	Very G	ood	Good	Fa	ir	Poor
56%	11%		22%	11	%	0%
60%	56%					
50%						
40%						. •
30%			22%			
20%		11%		11% ·		
10%			5			
0%					0%	
	Excellent	Very Good	Good	Fair	Poor	

2. Anna university and AICTE norms for the design and development of curriculum is currently followed.

 Excellent
 Very Good
 Good
 Fair
 Poor

 56%
 33%
 11%
 0%
 0%

 60%
 56%

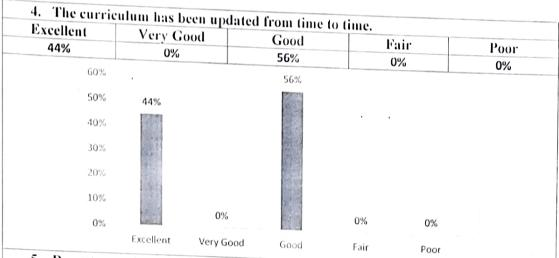


3. Enough freedom is given to contribute my ideas on curriculum design and development.

Excellent	Very G	ood	Good	Fa	nir	Poor
56%	33%		11%	0	%	0%
60%	56%					
50%						
40%		33%				
30%						
20%			11%			
10%	•			004	201	
0%				0%	0%	
	Excellent	Very Good	Good	Fair	Poor	



NH – 44, PACHAL, NAMAKKAL – 637 018



5. Departmental level syllabus review committee meeting held for reviewing the

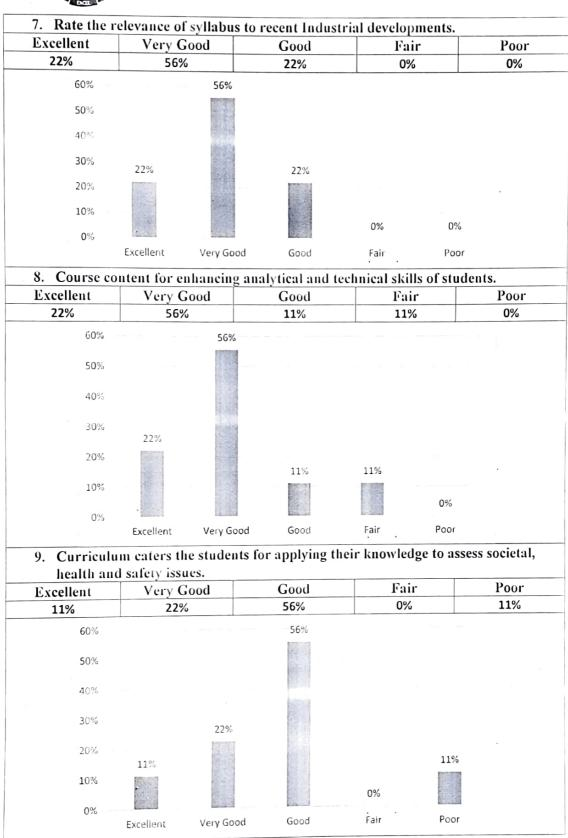
Excellent 33%	Very Go	od			Fair	Poor	
3370	44%		<b>22</b> %		0%	. 0%	
50%						. 070	
45%		44%					
40%							
35%	33%						
30%							
25%			22%				
20%							
15%							
10%							
5%							
0%				0%	0%		
	Excellent	Very Good	Good	Fair	Poor		

6. Representation from industry experts in department advisory committee is helpful in designing and improving the courses.

Excellent	Very Goo	od	Good			Fair	D -	
33%	44%		22%		0%		Poor	
50%						070	0%	
45%	. ==	44%						
40%								
35%	33%	24						
30%								
25%	100		22%					
20%								
15%								
10%	201							
5%								
0%			1		0%	0%		
	Excellent	Very Good	Good		Fair	Poor		



#### (Autonomous)





#### (Autonomous)

NII – 44, PACHAL, NAMAKKAL – 637 018

10. Employab Excellent	Very G	ood	Good	1	air	Poor
33%	44%	1	22%		0%	0%
50%		440/				
45%		44%				
40%						
35%	33%					
30%						
25%			22%			
20%		100	23.7			
15%						
10%						
5%				00/		
0%	200	The same	100	0%	0%	

Excellent	Very Go	od	Good	Fair	Poor
22%	11%		33%	22%	11%
35%			33%		e:e: =0
30%	* "				
25%	22%			22%	
20%					
15%		11%	31	1:	1%
10%					× -
5%					
0%	4				

13/

HOD / IT

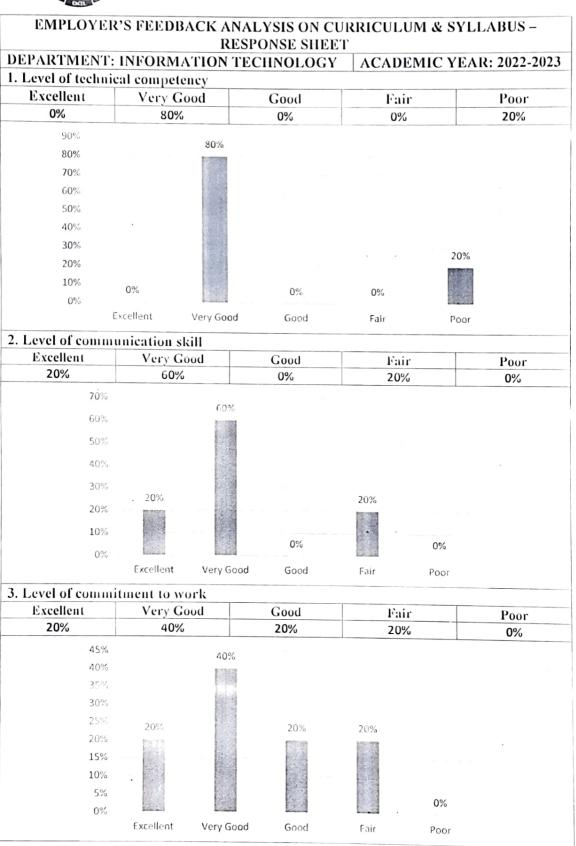
HEAD OF THE DEPARTMENT
DEPARTMENT OF INFORMATION TECHNOLOGY
PAAVALENGINEERING COLLEGE (AUTONO)
NH-44 PACHAL, NAMAKY

PRINCIPAL

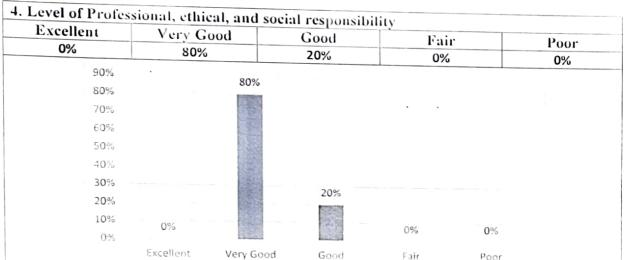
PRINCIPAL
PAAVAI ENGINEERING COLLEGE
NH-7, PACHAL Post, NAMAKKAI D. -



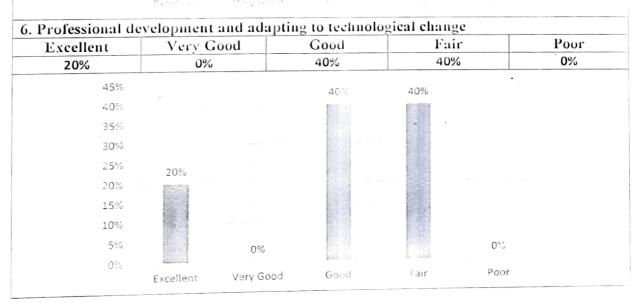
(Autonomous)



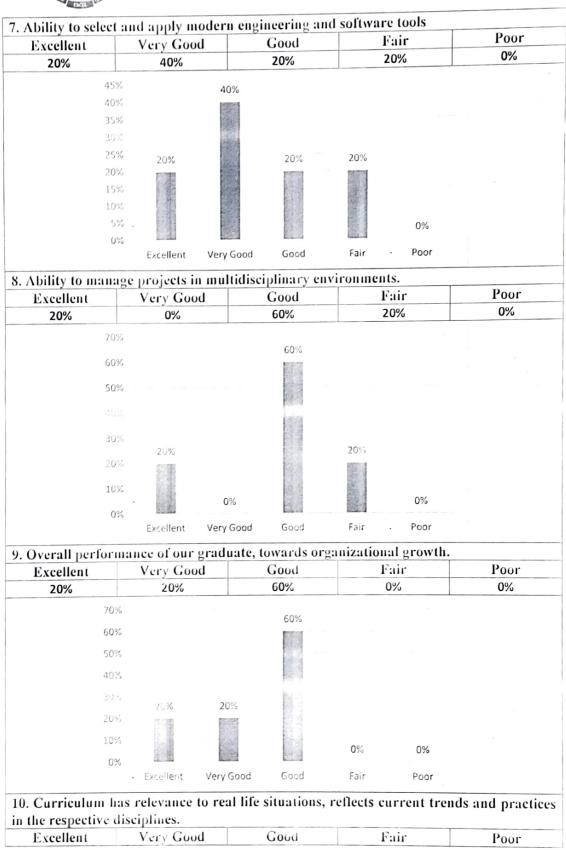




Excellent	Very Good	Good	Fair	Poor
20%	20%	40%	0%	-20%
45%				
40%	• • • • • • •	40%		
35%				
30%				
25%	20% 20%		7.	0%
20%	20%		20	D76
15%				
10%				
5%			0%	









#### (Autonomous)

### NH – 44, PACHAL, NAMAKKAL – 637 018

0%	40%		60%	0%		0%
70%						
60%			60%			
50%						
40%		40%		• ,•		
30%						
20%		-				
10%						
0%	0%			0%	0%	
	Excellent	Very Good	Gend	Fair	Poor	

(7)

HOD/IT

HEAD OF THE DEPARTMENT
DEPARTMENT OF INFORMATION TECHNOLOGY
PAAVAI ENGINEERING COLLEGE (AUTONOMNH-44, PACHAL, NAMAKKAI

PRINCIPAL

PRINCIPAL
PAAVAI ENGINEERING COLLEGE
4H-7, PACHAL Post, NAMAKKAL Dist